



Warranty

For Warranty please refer to website. www.hettich.com/in

PREED Design Services incl. bill of qty.

Free Design Service:

Looking for Designs to liven up your Living Room, Bedroom, Bathroom & Kitchen. A dedicated team of highly qualified Interior Designers is at your service to provide customised design solution to suit every taste and budget at zero cost to you.

Free Consultation at your doorstep:

Looking for perfect Furniture Fittings solution. A dedicated team of highly qualified professionals is at your service to provide the perfect furniture fittings solution to suit your need and budget at zero cost to you.

Hettich Customer Care Service:

In today's fast paced and technologically advanced era, most of the organizations succumb to the pressure of staying ahead in the competition and often, end up neglecting the most critical aspect of business i.e. CUSTOMERS. Hettich, being a CUSTOMER CENTRIC organization, is very sensitive towards this tendency; hence, we constantly try to provide the best and quality driven products and services.

Enquiry & Customer Services

Toll Free: 1800 209 2096 (office hours)
Email: sales_enquiry@in.hettich.com
customer_services@in.hettich.com
www.hettich.com

Free Training Services:

Free Training Services for carpenters of trade partners and customers



Training Center Address:

Hettich Poddar Wood Work Institute Plot No.2, First Floor, DLF Industrial Estate - 1 Near NHPC Metro Station Faridabad, Haryana

Email: <u>info@hpwwi.com</u> Ph: 0129 - 4203888

CONTEMPORARY HOMES IDEABOOK

Architecture, Interior & Furniture Ideas

Prologue

We present to you, an enduring range of furniture concepts for contemporary houses located at different locations. This furniture combined together with exclusive Hettich's fittings ensure you the utmost reviving experience. The neutral color palette adds elegance and warmth thus transforming houses into homes.

This hypothetical architecture project showcases exciting furniture ideas for four Contemporary Homes types.

 Hill Station 	06
2. Country Side	22
3. City Centre	38
4. Coastal Area	54







The company's origins date back to 1888 when Karl Hettich began making the new clock component he had invented. By 1930, his descendants had diversified into furniture fittings, setting up production in East Westphalia – a Centre of the German furniture industry.

Today, Hettich's, still family-owned, has become an industry leader with a worldwide reputation. We're one of the world's largest manufacturers of high-quality furniture fittings, with over 6,000 employees in more than 100 countries. The company's success has been built on four enduring values: quality, innovation, close cooperation with customers, and absolute reliability. We work to inspire our customers with our ideas and our passion.

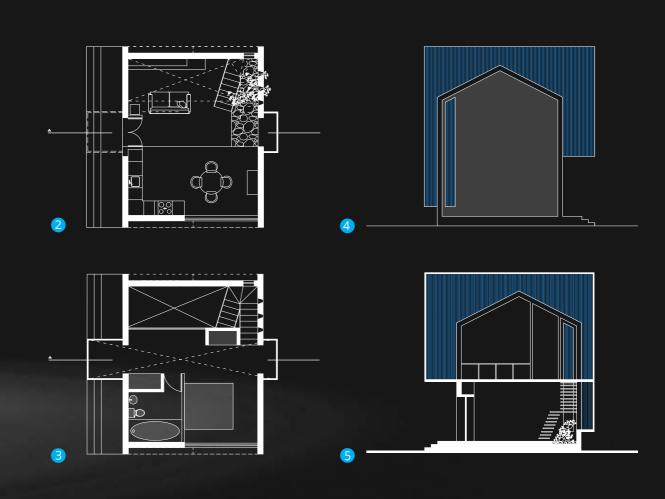
⁶⁶Staring at the sky, poised and perfect.

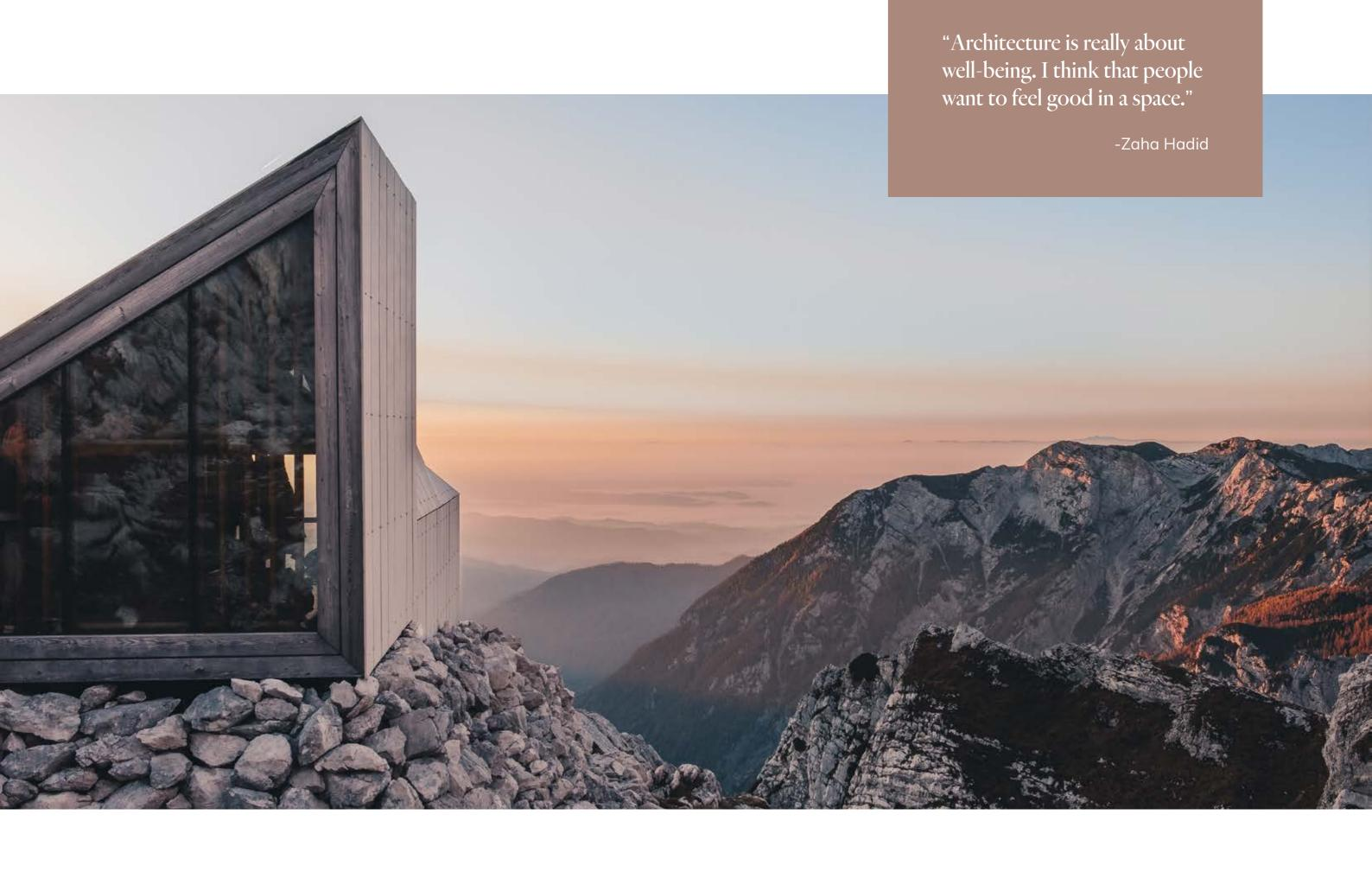
HILL STATION

For many, perhaps the duplex house has been the luxury house, and not only that but one of the self-managed spaces. In this house, we are going to explore the relationship between the house and the user, how these two elements create a dialogue. In this hypothetical artistic representation, the house not only explores the aesthetics of architecture but the very basic need of humans, that is space.
The large glass skylight which seamlessly looks to the sky gives a special character of visual lightness and strength to the house. The subtle yet loud noise of white makes space come to life!

Legend

- Perspective/Artistic Impression
 Ground Floor
- 3. 1st Floor
- 4. Elevation
- 5. Section







INDIVIDUALITY. The wild and adventurous ones who happen to work remotely manage to work and have fun simultaneously.

They prefer to live on the edge and that reflects in the interiors of their houses. A subtle touch of spunk for the rebellious soul.





Being in

SWITZERLAND



LEISURE

When your furniture blends but stands out, making an impact on the space in and out-a bold choice of the contemporary.





FITTINGS

1. Push-to-open Sensys Hinge 2. AvanTech YOU

Frosty White, Pine Wood Matt Suede Laminate

CMF



WASZLE

Accommodate some of the prime fittings in some of the smallest spaces, making itself versatile and dynamic-a subtle touch of class.





FITTINGS

- 1. Vertico Mono
- 2. ViZard
- 3. AvanTech YOU
- 4. Obsidian Black Hinge

CMF

Slate Grey, Frosty White, Pine Wood Wood, Glass Matt Suede Laminate, Mirror Glass





EATASTMO

A straightforward design focusing on ample storage for your grocery and go to snacks, with sleek drawers housing your most read magazines and novels.





FITTINGS

- 1. ViZard
- 2. Sensys Glass Hinge
- 3. ComfortSpin
- 4. Quadro Drawer Channel

CMF

Cloudy Grey, Frosty White Wood, Glass

Matt Suede Laminate, Black Tinted Glass






KITBERG

A kitchen equipped with Hettich's finest and state-of-the-art furniture fittings making your daily functions smooth and breathtaking.





FITTINGS

- Eslinga Profile Handle
 Cargo Duo
- 3. LegaMove
- 4. InnoTech Drawer System

CMF

Aluminum

Steel Grey, Frosty White, Pine Wood Wood, Aluminum Matt Suede Laminate, Chrome Plated





COUSET

Functionality and aesthetics are the main elements of timeless design, which remain relevant and pleasing for years to come.





FITTINGS

- WingLine L
 AvanTech YOU
- 3. Pullout Shelf
- 4. ChannelLine C

CMF

Cloud Grey, Charcoal Grey Wood, Glass Glossy Laminate, Mirror Glass



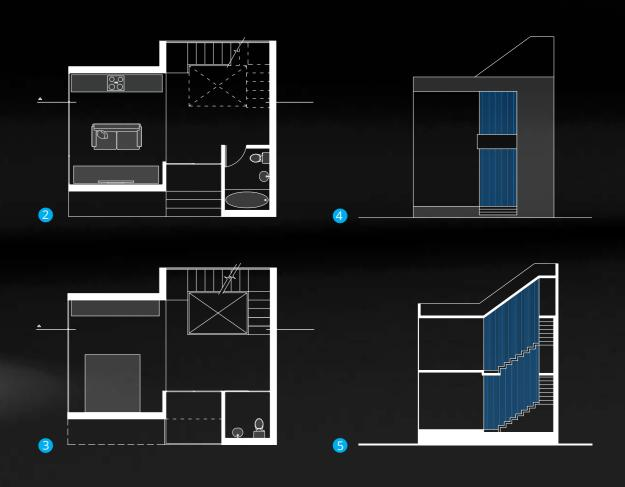
"A calm space to live in.

COUNTRY SIDE


The countryside is where radical changes are! This Duplex House highlights the fact that bigger isn't always better. With great design and innovative thinking, small-scale architecture could change how this and the next generation view dwellings. An off-grid modular structure that can accommodate exemplary young rural dwellers who are more complex than expected: both a keen thinker and nature lover, who will not only enjoy the spatial organization but the unique aesthetics followed based on newer technologies and sustainable materials like green

Legend

- Perspective/Artistic Impression
 Ground Floor
- 3. 1st Floor
- 4. Elevation
- 5. Section



"Two things make a room timeless, A sense of history and a piece of furniture."








The sense of sight is direct and therefore more powerful.















PONTO VALENTINO

SILVER SOCIETY

When luxury becomes obsolete and transcends the idea of rush in our daily lives. Such is

the mind set of this beautiful couple who is a pair of sought after Commercial Artists who believe in simple living. All they want to do is sit back and enjoy what they earned throughout their lives.






MERRITO

When black resembles emotion, it brings out an approach to minimize elements and give attention to details. Then idea's like these become a statement for the world.





FITTINGS

- 1. Sensys Hinge
- 2. Quadro Drawer Channel
- 3. InnoLine Plus
- 4. Gola Profile


CMF

Charcoal Grey, Black, Pine Oak Wood, Aluminum Matt Suede Laminate, Powder Coated Metal





JACUZZI
It is a pinch of subtle and abstract, making it light from the inside and an experience lasting a lifetime.





FITTINGS

- 1. SlideLine M
- 2. LegaMove3. Quadro Drawer Channel

CMF

Charcoal Grey, Frosty White, Pine Oak

Wood, Glass

Gloss Laminate, Mirror Glass






CACHE

One can achieve anything when the heart is at the right place; here it's an experience of one of the many proper fittings for your frequent errands.





FITTINGS

- Wing 77
 Quadro Drawer Channel
- 3. Janitor Pullout
- 4. Ironing Board

CMF

Charcoal Grey, Frosty White, Pine Oak Wood


Gloss Laminate





APPENETTE

When all looks light and sturdy, engage with a practical experience with our premium fittings' smooth functioning.






FITTINGS

- 1. CargoPlus
- 2. Eslinga Profile Handle3. Sensys Hinge for Aluminum profile


CMF


Frosty White, Slate Grey Wood, Glass, Aluminum Transparent Glass, Matt Laminate



LACUNA

A geometric yet minimal-looking unit makes the whole space light and uplifts your regular style to personify elegance.





FITTINGS

- 1. AvanTech YOU
- 2. ChannelLine C
- 3. ViZard

CMF

Charcoal Grey, Frosty White, Pine Oak Wood, Glass Matt Suede Laminate



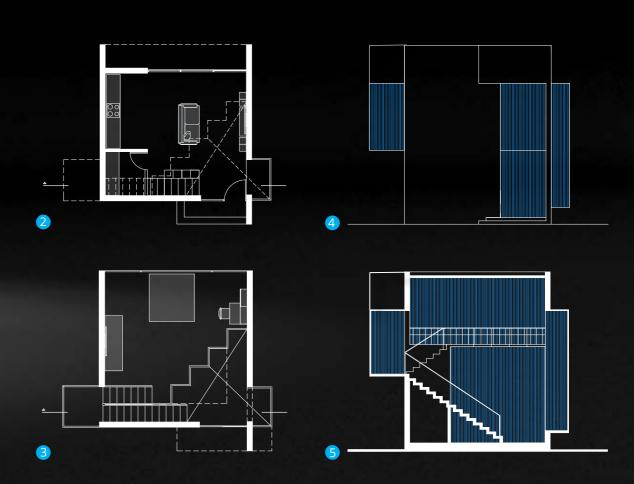
"The amalgamation of design and principles.

CITY CENTER

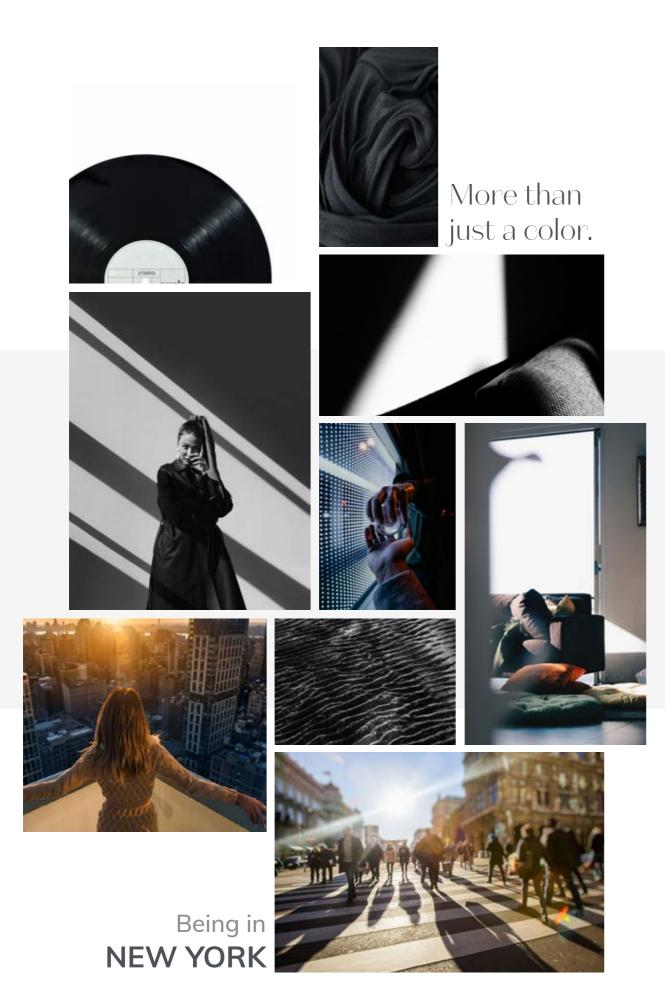
A contemporary structure inspired by the world and the dynamics of simplicity, which helps the professionals view things from a different angle. The hypothetical structure looks visually light and structurally strong which compliments the personality of the professional residing in it. The large panoramic windows jutting outwards give a statement of transparency and passion resonating with the overall aura of the user. It encases an urban setting and complex program in a visually treat.

Legend

- Perspective/Artistic Impression
 Ground Floor
- 3. 1st Floor
- 4. Elevation
- Section








URBANIZATION The one who believes in a more dynamic lifestyle, engaged with far more responsibilities professionally, takes time for social gatherings and parties with friends and family. Their mantra is to live boldly, making an


impact daily!



AMIKO

Breaking the monotony of a form brings out a subtle twist to space, making it seek your attention.





FITTINGS

- Obsidian Black Hinge
 AvanTech YOU
- 3. CUBE


CMF

Slate Grey, Cloudy Grey, Black Wood, Aluminum Suede Laminate, Powder Coated Metal



CUBSEL

Make your experience in the bathroom the lightest and serene. Equipping it with the most premium fittings does the trick.





FITTINGS

- SlideLine M
 ChannelLine C
- 3. AvanTech YOU
- 4. Obsidian Black Hinge

CMF


Slate Grey, Straw Balsam Wood, Glass Glossy Laminate, Mirror Glass






VIVACHEN

If this doesn't grab your attention, then it is not meant for you but for the bold and daring, promising you a smooth functioning throughout.





FITTINGS

- 1. SlideLine M
- 2. AvanTech YOU
- 3. Pullout Shelf
- 4. Portable Dish Drainer


CMF


Walnut Wood, Slate Grey Wood, Steel Matt Suede Laminate, Chrome Plated



DECOUROUS

Following a grid-like structure to encompass and engulf the idea of being bold within the space. Having subtle hints of abstraction to stand out!





FITTINGS

- 1. AvanTech YOU
- 2. Obsidian Black Hinge

CMF

Slate Grey, Pine Oak


Matt Suede Laminate





JAZZ

Experience the smooth and effortless working with our most exclusive fittings, making your journey to your clothes the favourite one!





FITTINGS

- 1. TopLine 22 2. ShoeRack H
- 3. Wardrobe Tube
- 4. Eslinga Profile Handle

CMF

Anthracite, Straw Balsam Wood, Glass, Metal

Matt Suede Laminate, Powder Coated Metal, Anodized



66 Designed to be distinctive.


COASTAL AREA

Striking abstraction comes with freedom and exploration of self, and this hypothetical architecture speaks volume of it. Elongated distribution of the space gives a broader approach to experiment with various possibilities of activities. It provides a well-ventilated approach to the interior by the tall high-rise windows conjoined with the exterior. This single-family home is designed to be distinctive and to make a statement. While it's not intended for the timid of nature, it is for those comfortable making a statement with their home and want to be part of a vibrant and exciting neighborhood.

Legend

- Perspective/Artistic Impression
 Ground Floor
- 3. 1st Floor
- 4. Elevation
- 5. Section









Mellow like Yellow.











Being in **HAWAI**

NONCHALANT

A good balance between work and fun continually

defines their character at all times. Persistent and enthusiastic entrepreneurs who enjoy all walks of life and especially are interested in their daily chores of cooking, reading, and traveling. They find peace when they are close to nature and are always on a spree to explore newer life areas.



BOISTERO

A design that never disappoints. Designed from some of our best fittings, this entertainment unit is just what you need!





FITTINGS

- WingLine 770
 Quadro Drawer Channel
- 3. SlideLine M

CMF

Passion Yellow, Frosty White, Pine Wood

Tinted Glass, Matt Suede Laminate





FEAZI

You name it; you have it. A sophisticated unit, making you experience the most satisfactorily engineered fittings.





FITTINGS

- WingLine L
 Quadro Drawer Channel
- 3. Iron Board
- 4. SlideLine M

CMF

Passion Yellow, Cloudy Grey, Pine Wood, Frosty White Wood

Matt Suede Laminate





PRAG

It was created with one focus, i.e., study. It has been equipped minimally with our most competitive fittings.





FITTINGS

- 1. CUBE SlideLine M
- 2. Obsidian Black Hinge

CMF


Passion Yellow, Steel Grey, Pine Wood, Black Wood, Aluminum Matt Suede Laminate, Powder Coated





ECLECTICO

An ecstatic piece, which not only houses a corner but a corner with a view making it dynamic to certain conditions.





FITTINGS

- 1. KH Flap Stay
- 2. EcoSpot3. Obsidian Black Hinge

CMF

Passion Yellow, Steel Grey, Pine Wood

Matt Suede Laminate





AQUADIS

The idea is to bring excitement and a certain glow to space, making it a sensational unit and certainly a one to own.





FITTINGS

- 1. WingLine L
- 2. Sensys Hinge
- 3. ViZard
- 4. Sensys for Glass Hinge

CMF


Passion Yellow, Cloudy Grey, Pine Wood, Glass Glossy Laminate, Transparent Glass





MOLLUSK

Designed for the lively and experimental, this kitchen carries innovative ideas brought alive by our exclusive fittings.





FITTINGS

- 1. ViZard
- 2. Quadro Drawer Channel3. InnoTech Drawer System

CMF

Passion Yellow, Steel Grey, Pine Wood Wood, Glass, Stone Glossy Laminate, Transparent Glass



Fittings & Accessories Showcase



AvanTech YOU

- Slimline and sleek 13 mm drawer side profile
- Creative design flexibility in every detail
- Attractive highlights can be added with design profile and capes



Profile Handle

- Profile length of 2000mm.
- Installed in horizontal or vertical position
- Creats the horizontal and vertical lines



Glass Hinge

- Opening angles 110 and 135
- Integrated silent system gently and reliably closes a delicate glass door
- $\bullet\;$ With its narrow bonding surfaces, the Sensys hinge creates a perfect purist look



ChannelLine C

- Recessed light made to measure
- Can be installed with Versa Inside 60 and 90
- Suitable for ChannelLine Sensor



Comfort Spin

- Food is perfectly organised and well ordered
- Get a 360 degree view of the contents of your refrigerator
- Easy installation like DIY



ViZard

- Perfect fusion of design and technology
- $\bullet\;$ Seamless installtion in the panels gives more space for use
- Can be used with glass

Registered & Head Office: Hettich India Private Limited

302, Durolite House, Opp. SAB TV, New Link Road, Andheri (West), Mumbai - 400 053 Phone: +91 22 2674 3289/3356/4089

Fax: +91 22 2674 3267

Delhi Office: Hettich India Private Limited

A-26/4, 1st floor, Mohan Co-operative Industrial Estate, New Delhi - 110 044 Phone: +91 11 4889 4000, 4889 4005 Fax: +91 11 4889 4044

Vadodara Factory:

Plot No. 304, Dhanora, Nandesari Road, Near ECPL, Village – Dhanora – 391 346 Dist. – Vadodara Tel: + 91 26 5656 9003

Indore Factory:

Plot No. 1, Sector - 5, Mhow - Neemuch Road, Opp Lupin Ltd, Pithampur Industrial Area, Pithampur Madhya Pradesh -454 774

Application Centres:

New Delhi:

61, Panchkuian Road, New Delhi - 110 001 Ph. No. : +91 11 2358 0713, 2358 4603

Kolkata:

2nd Floor, Unit Number 2A, Tirumala 22, East Topsia Road, Kolkata - 700 046 Ph. No.: +91 85850 44725

Bangalore

Adventz Center, Ground Floor 28, Cubbon Road, Shivaji Nagar, Bangalore - 560 001 Ph. No.: +91 80 4530 0400, 4530 0401

Chandigarh:

2nd Floor, Aspire Tower, Plot no. 55, Industrial & Business park, Phase 1, Chandigarh – 160 002 Ph. No.: +91 93 1755 7195

Mumbai:

202, Durolite House, Opp. SAB TV, New Link Road, Andheri (West), Mumbai - 400 053 Ph.No.: +91 22 2639 9707

Hyderabad:

" Sai Krishna " 797 - A, Road No. 36, Jubilee Hills, Hyderabad - 500 034 Ph. No. : +91 40 2355 8994

Kochi:

41/2062D, 2nd Floor Palarivattom signal junction, NH 47 By-pass, Kochi - 682 028 Ph. No.: +91 93 4900 3909

Pune:

Server Space, Survey No 127/1a, Plot No. 8, Off. Iti Road, Aundh, Pune – 411 007 Ph. No. : +91 72 0847 6557

"Н

"Heavitree", Ground Floor, 47, Spur Tank Road, Chetpet, Chennai - 600 031 Ph. No.: +91 44 4263 7227

Ahmedabad:

Chennai:

1st Floor, Unit No. 102, Safal Pegasus, Anand Nagar, Ahmedabad – 380 015, Ph. No. : +91 79 4032 2824

Indore:

Office No.106 and 107-A, "Brilliant Titanium", Plot No.9, Scheme No.78, Part-II, Indore - 452 010, Madhya Pradesh, Ph. No.: +91 93 0171 7343

Training Center Address:

Hettich Poddar Wood Work Institute
Plot No.2, 1st Floor, DLF Industrial Estate-1
Near NHPC Metro Station,
Faridabad- Haryana
Ph: 0129 - 4203888
Email: info@hpwwi.com

Enquiry & Customer Services

Toll Free: 1800 209 2096 (office hours)
Email: sales_enquiry@in.hettich.com
customer_services@in.hettich.com
www.hettich.com

Scan QR Code



Visit us online:

www.hettich.com



Master Catalogue



CargoTech Master Catalogue



Interested? Explore Design options

CONTEMPORARY HOMES IDEABOOK Architecture, Interior & Furniture Ideas

Hettich India Private Limited 302, Durolite House, Opp. SAB TV, New Link Road, Andheri (West), Mumbai - 400 053 Phone: +91 22 2674 3289/3356/4089 Fax: +91 22 2674 3267

Enquiry & Customer Services
Toll Free: 1800 209 2096 (office hours)
Email: sales_enquiry@in.hettich.com
customer_services@in.hettich.com
www.hettich.com

