

PROLOGUE:

Interiors are taking centre stage off-late since people are spending more time at home. Furniture, too is getting its share of attention with emphasis on high usability, minimal disturbance to the eye and potential to have various sizes in one idea.

This book showcases range of furniture ideas made from cutting-edge Hettich furniture fittings, which can be adapted to various spaces.

Along with it, the materials and colours have also been thoughtfully chosen to rejuvenate and balance the whole interior space.



ABOUT US

The company's origins date back to 1888, when Karl Hettich began making the new clock component he had invented. By 1930, his descendants had diversified into furniture fittings, setting up production in East Westphalia – a Centre of the German furniture industry.

Today, Hettich, still family owned, has become an industry leader with a worldwide reputation. We're one of the world's largest manufacturers of high quality furniture fittings, with over 6,000 employees in more than 100 countries. The company's success has been built on four enduring values: quality, innovation, close cooperation with customers and absolute reliability. We work to inspire our customers with our ideas and our passion.







FURNITURE RANGE ADVANTAGES



MODULAR ADAPTATIONS

The beauty of modular furniture is that it is adaptable to your given space and liking.



FITTING FRIENDLY

A diverse and a dynamic range of fittings, which helps you match your interiors to your liking, always creating a pragmatic experience.



FREEDOM OF CREATION

The appearance and functionality of the furniture range depends on your imagination of colours, functions and its combination with Hettich fittings.



COLOUR THEORY

When it comes to colour schemes, using complementary colours is the simplest. It uses two colours that sit opposite each other on the colour wheel.



POCKET FRIENDLY

It's only fair to consider one's spending ability. Be it any size, we ensure that budget does not become a hindrance.



FLEXIBLE DETAILING

Go in depth with our flexible range of accessories, which promote individualization and takes care of the minutest details.





DESIGN ATTRIBUTES Relaxed Collected Tranquil Plain Uncomplicated





#01 **KLASSIK**

The pale pink exteriors merges with the sky blue fascia and in turn imbibe a certain lightness to the over all furniture piece. The angled legs and slim handles add a classic character to the space, inviting a handful experience to the state-of-the-art fittings.

LIVING ROOM | CONSOLE UNIT

COLOR Sky Blue, Pale Pink MATERIAL Prelam MDF FINISHES Suede

80

Cube PLUS, Sensys Hinge, Quadro Runner, Imperia Handle FITTINGS

S.900x450x2100, M.1050x450x2100, L.1350x450x2100, XL.1500x450x2100 **RANGES**











DESIGN ATTRIBUTES Determined Computed Tallied Lucid Intrinsic





#02 **TETRIS**

Let this emerald blue exterior immerse you into a sensational yet calming environment. This portable unit not only houses your souvenirs but also your most read novels and magazines. The black Cube PLUS finish brings a touch of harmony as well.

Emerald Blue COLOR

MATERIAL Prelam MDF, Glass, Steel

FINISHES Matte

Cube PLUS, Sensys Hinge, Glass Hinge, Castors FITTINGS

S.700x350x800, M.700x350x1150, L.1050x350x1150, XL.1050x350x1500 RANGES

HALLWAY | MOVING SHOWCASE **RANGE**







DESIGN ATTRIBUTES
Growth
Verdant
Renewal
Mellow
Fresh





#03 IRONY

This cabinet in faded orange and Silestone's charcoal soapstone, holds all the characteristics of modularity and the freshness of design. It not only showcases trendy fittings but is also a visual treat. These bold vertical slats elevate the overall ambient mood.

COLOR Faded Orange, Frosty White MATERIAL Prelam MDF, Silestone

FINISHES Matte

FITTINGS Built-in Ironing Board, ArciTech, Laundry Basket, Cargo Shoe Rack M

RANGES S.450x600x2100, M.750x600x2100, L.900x600x2100, XL.1050x600x2100

UTILITY AREA | LAUNDRY UNIT RANGE







DESIGN ATTRIBUTES
Growth
Informal
Main
Utility
Fair





#04 **LANGE**

Let this open more possibilities towards surprise. All the sliding actions, vertical and horizontal combined into one. The mirror SlideLine M shutter lets you view your best able self. Vertico Mono in turn lets you arrange and view your toiletries – one thing at a time.

COLOR Turquoise Mint Blue MATERIAL Prelam MDF, Mirror

FINISHES Matte

14

FITTINGS SlideLine M, Vertico Mono, Cube PLUS

RANGES S.700x300x1650, M.1050x300x1650, L.1050x300x1650, XL.1400x300x1650

BATHROOM | DRESSER RANGE













DESIGN ATTRIBUTES

Match Forward Direct Primitive Central





#05 CLEA

This wardrobe not only houses your clothes and accessories but also carries your compact workspace. It fits peacefully inside the carcass of the wardrobe and does not disturb your in your daily chores. Slide it with ease and comfort.

COLOR Brick Red, Dirty Beige


MATERIAL Prelam MDF

FINISHES Matte

FITTINGS WingLine L Push to Move, Cube PLUS, LegaMove, Klassic D

RANGES S.600x650x2100, M.800x650x2100, L.900x650x2100, XL.1200x650x2100

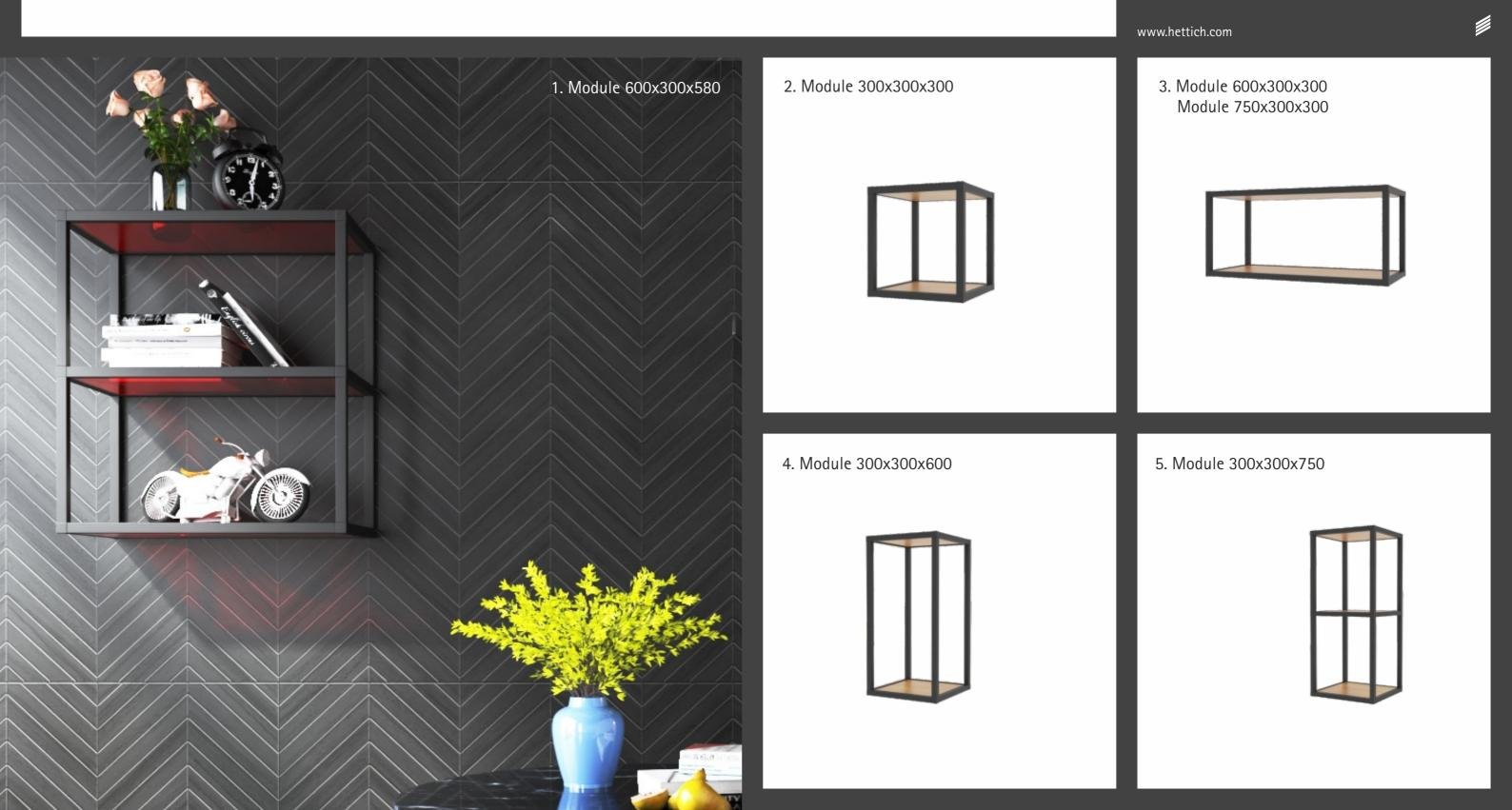
BED ROOM | MEETING HUB RANGE





CUBE PLUS RANGE

Hettich Cube PLUS is an advanced shelving system that enables one to create infinite design possibilities for different spaces. It is versatile, contemporary and easy to install. When installed on a wall, it does not look any less than a modern piece of art. Hettich Cube PLUS is here to make your day brighter.





DESIGN ATTRIBUTES
Calculated
Cautious
Creamy
Reserved
Coy





#06 **TROLLEY**

It provides ample drawer space to store and organize all of your isolation supplies, from gloves to gowns. Smooth panels, work surface and seamless drawers promote simple cleaning for infection prevention. Drawer trays are supported by a unique guide system that ensures consistent performance year after year.

COLOR Peach Brown, Silk Black
MATERIAL Prelam MDF, Glass

FINISHES Matte

FITTINGS AvanTech YOU, Sensys Hinge, Castors

RANGES S.450x450x800, M.600x500x800, L.750x550x800, XL.900x600x800

LIVING ROOM | PORTABLE TROLLEY RANGE







DESIGN ATTRIBUTES
Earthy
Neutral
Level
Unpretentious
Underlying





#07 **KLIED**

The darkness of black not only deepens and increases the volume of the space, but tones down the faded pink texture of felt in the interior. The wardrobe fittings and accessories bring out the exponential possibility of the space provided.

COLOR Faded Pink, Soft Black
MATERIAL Prelam MDF, Mirror

FINISHES Matte

FITTINGS SlideLine M, AvanTech YOU, Cargo Tie Belt Pull Out, Cargo Trouser Pull Out RANGES S.700x450x1500, M.900x600x1650, L.1200x600x1800, XL.1500x600x2100

BED ROOM | WARDROBE DRESSER RANGE







DESIGN ATTRIBUTES

Official Loyalty Exact Simple Primary





#08 **ALTO**

This deep royal blue cabinetry which houses AvanTech YOU internal drawers attracts attention. The subtle touch of royalty enhances the corners of your house with an element of regal surprise.

COLOR Deep Royal Blue
MATERIAL Prelam MDF
FINISHES Matte


FITTINGS AvanTech YOU, Obsidian Black Hinge

RANGES S.600x600x900, M.600x600x1500, L.600x600x1800, XL.600x600x2100


LIVING ROOM | PANTRY UNIT







DESIGN ATTRIBUTES
Advance
Peace
Formal
Smooth
Cool





#09 **SABER**

Let this be your humble abode! The smooth fabric texture with a soft hint of mint relaxes the tone and let the senses relax. Sliding the cabinet makes it easy to access storage on the inside.

COLOR Mint Green, Gothic Grey
MATERIAL Prelam MDF, Rexine, Felt

FINISHES Suede

FITTINGS Vertico Mono, Quadro Runner, ChannelLine C, Castors

RANGES S.450x600x2100, M.600x600x2100, L.1150x600x2100, XL.1500x600x2100

LIVING ROOM | READING CORNER RANGE







DESIGN ATTRIBUTES Fairness

Consensus Fairness Bright Radiance





#10 **PASTEL**

This peachy tone of exterior and interior brings out a certain pause in time and a value of simplicity imbibed to its core. The fillet edges adds a humble touch to its transient character. The silent transitions of the shutters adds on to its divine aura.

LIVING ROOM | CONSOLE UNIT

Hot Peach COLOR MATERIAL Prelam MDF FINISHES Matte

FITTINGS Sensys Hinge Push to Open Silent

S.600x600x1200, M.900x600x1200, L.1200x600x1200, XL.1800x600x1200 RANGES






DRAWER SYSTEM RANGE

Hettich Drawer System is designed to suit any type of furniture, be it the kitchen, bathroom, bedroom, living room or office. These soft close drawer systems are convenient, space saving, sturdy, smooth running and attractive. You can choose from the single or double walled side profiles available in a wide range of options.

www.hettich.com













DESIGN ATTRIBUTES
Muted
Hushed
Soft
Classic
Ordinary





#11 **GLIDE**

Block of white and a pinch of mushroom grey makes it a combination, worth your attention. The white exterior brings down the attention to your eyes but the movement just does the opposite. The dynamic idea is a soothing sight to eyes and creates serenity in the space and in your work.

COLOR Frosty White, Mushroom Grey

MATERIAL Prelam MDF

FINISHES Matte

FITTINGS AvanTech YOU, Quadro Runner, Panel Roller

RANGES S.450x450x450, M.450x450x600, L.750x450x750, XL.900x450x900

HALLWAY | CONSOLE UNIT RANGE







DESIGN ATTRIBUTES
Dynamic
Vibrant
Electrifying
Composed
Gleam





#12 **PENSILE**

Let your child experience the beauty in simplicity. Emerge deep within the sky blue exteriors with a soft felt padding of yellow. The LegaMove cabinet houses the child's most prized soft toys while the vertical pull outs carry other useful and necessary items for the child's play.

COLOR Sky Blue, Felt Yellow MATERIAL Prelam MDF, Felt

FINISHES Matte

34

FITTINGS LegaMove, Quadro Runner Push to Open, Sensys Hinge Push to Open

RANGES S.500x600x1200, M.800x600x1400, L.900x600x1600, XL.1200x600x1800

KIDS ROOM | TOY STORAGE UNIT **RANGE**







DESIGN ATTRIBUTES
Gradient
Flora
Quality
Discreet
Humble





#13 **LEAN**

The innocence of pistachio green and the subtlety of light beige depicts the character of this piece. The pointed yet filleted top, brings to life the furniture as well as your space. Store your most read books, zines and memorable souvenirs.

COLOR Pistachio Green, Light Beige

MATERIAL Prelam MDF

FINISHES Matte

FITTINGS Lift Mini, Sensys Hinge, Quadro Runner

RANGES S.600x450x900, M.600x450x1200, L.450x450x1500, XL.750x450x1500

LIVING ROOM | BOOK SHELF RANGE







DESIGN ATTRIBUTES
Functional
Sober
Modest
Essential
Basic





#14 **DISTRESS**

Let the calm creamy beige take your attention, while these gothic grey exteriors house all your interesting stationaries and objects. Who said art cannot be professionalised.

OFFICE SPACE | STORAGE UNIT RANGE

COLOR Creamy Beige, Gothic Grey

MATERIAL Prelam MDF FINISHES Matte

FITTINGS WingLine L, Sensys Hinge, Lano Leg

RANGES S.600x350x900, M.900x350x900, L.600x350x1200, XL.900x350x1200







DESIGN ATTRIBUTES
Restful
Evenness
Unity
Distinct
Glow





#15 **MONDRIAN**

Make ample storage area a prime viewing point to the naked eyes. The chestnut brown verticals and slots pop out in comparison with the faded blue interiors, creating a creamy visual delight. Chrome yellow brings out a subtle pop in the grid.

DINING AREA | CROCKERY UNIT

COLOR Chestnut Brown, Faded Blue, Chrome Yellow

MATERIAL Prelam MDF FINISHES Matte

40

FITTINGS SlideLine M, Quadro Runner, Eco Spot

RANGES S.450x450x2100, M.900x450x2100, L.1500x450x2100, XL.1800x450x2100










HINGE RANGE

Hinges from Hettich are the heart of good doors: innovative, reliable and long lasting. They provide top quality as well as clever mounting and adjustment capabilities. Hettich fast assembly hinges are particularly easy to fit and can be adjusted without any effort. Multiple award winning Sensys hinge has revolutionised the world of hinges with its invisibly integrated Silent System. Together with Onsys and Intermat, these hinges provide solutions for virtually any application.


www.hettich.com













DESIGN ATTRIBUTES
Clear
Uplifting
Inner peace
Breezy
Refreshing





#16 **GRID**

The idea was to create a shoe rack cabinetry which blends in beautifully both with the interiors and exterior of your house. Inspired by classic art pieces, the grid line work is best suited for modular furniture set up. The design houses space for sitting as well as lends a visual lightness to the whole space.

COLOR Rose Red, Baby Pink

MATERIAL Prelam MDF FINISHES Matte

FITTINGS Sensys Hinge, Horizontal Shoe Rack, Vertical Shoe Rack, Cargo Shoe Rack M
RANGES S.700x600x800, M.1050x600x800, L.1050x600x800, XL.1400x600x800

HALL WAY | SHOE CABINET RANGE







DESIGN ATTRIBUTES
Harmony
Meditate
Synchronize
Unimposing
Sedate





#17 STRECK

The block of moss and a cutout of light peach makes it a very warm and a welcoming piece, which is staged in your living room. The smooth functioning of shutters and drawers not only creates an experience but also lends balance to the surroundings.

COLOR Moss Green, Skin Peach

MATERIAL Prelam MDF

FINISHES Matte

46

FITTINGS AvanTech YOU, Sensys Hinge, Lano Leg

RANGES S.900x500x750, M.1350x500x750, L.1800x500x750, XL.2400x500x750

LIVING ROOM | TV UNIT RANGE







DESIGN ATTRIBUTES
Rustic
Unrefined
Rugged
Light
Effortless





#18 **QUAD**

Forget going to the library; this ingenious showcase means you can now immerse yourself in the world of literature in the comfort of your own home. This modern, unique piece of furniture stands by itself thanks to the transient changes of Cube PLUS. This makes it versatile to house SlideLine M profiles and Sensys shutters for various design ideologies.

COLOR Chocolate Brown, Chrome Pink

MATERIAL Prelam MDF FINISHES Matte

48

FITTINGS SlideLine M, Cube PLUS, Sensys Hinge, Eco Spot

RANGES S.350x300x1800, M.700x300x1800, L.1020x300x1800, XL.1350x300x1800

LIVING ROOM | SHOWCASE RANGE







DESIGN ATTRIBUTES
Serene
Sophistication
Abundant
Decorus
Mild





#19 **HALF & HALF**

This intrinsic division of shutters gives out a statement which showcases its twisted and interesting interiors. The salmon red shutters with jet black cabinetry pops the environment, yet is subtle to the eye.

COLOR Salmon Red, Jet Black

MATERIAL Prelam MDF FINISHES Matte

FITTINGS Obsidian Black Hinge, ChannelLine C, Messana Knob

RANGES S.450x450x900, M.600x450x1150, L.600x450x1350, XL.800x450x1550

LOUNGE | CROCKERY UNIT RANGE









DESIGN ATTRIBUTES
Unique
Individualisation
Focus
Modish
Retro Fitting





#20 **STEP**

Smart work is the essence and the need of the hour! Make every move count just like this bench concept, which can exhibit modern height adjustable work station that has great utility both at home and high-end offices.

COLOR Frosty White
MATERIAL Prelam MDF, Felt

FINISHES Suede

FITTINGS Actiforce, SmarTray

RANGES S.800x800x750, M.1200x700x750, L.1500x750x750, XL.1800x1640x1300

HOME OFFICE | WORKING TABLE RANGE





DRAWER RUNNER **RANGE**

When it comes to runners for furniture drawers and domestic appliances, product diversity from Hettich is unbeatable. Hettich range of runners provide the best solution for convenient, reliable drawer opening and closing for all classes of furniture and domestic appliances.















Scan QR Code



Detailed Drawings of Furniture Range IDFAS

"IF YOU CAN NOT MEASURE IT, YOU CAN NOT IMPROVE IT"

-LORD KELVIN

It is an adaptation of the concept carrying similar functionalities, which differ in size and are fitted with Hettich furniture fittings.

Colour embraces and reflects your character; it is a therapeutic element, which grants you the power to blend or pop-out! The psychology behind colours has shifted the paradigm of interior design. Hence the combination of both elements, visible and invisible create a perfect environment in your home. The current trends demand such versatile, robust ideas at your humble abode.

PAN INDIA, HETTICH SERVICES & **NETWORK**





Design Services incl. bill of qty.

Free Design Service:

please refer to website. www.hettich.com/in

Warranty

For Warranty

Looking for Designs to liven up your Living Room, Bedroom, Bathroom & Kitchen. A dedicated team of highly qualified Interior Designers is at your service to provide customised design solution to suit every taste and budget at zero cost to you.

Free Consultation at your doorstep:

Looking for perfect Furniture Fittings solution? A dedicated team of highly qualified professionals is at your service to provide the perfect furniture fittings solution to suit your need and budget at zero cost to you.

Hettich Customer Care Service:

In today's fast paced and technologically advanced era, most of the organizations succumb to the pressure of staying ahead in the competition and often, end up neglecting the most critical aspect of business i.e. CUSTOMERS. Hettich, being a CUSTOMER CENTRIC organization, is very sensitive towards this tendency; hence, we constantly try to provide the best and quality driven products and services.

Enquiry & Customer Services

Toll Free: 1800 209 2096 (office hours) Email: sales_enquiry@in.hettich.com customer_services@in.hettich.com www.hettich.com

Free Training Services:

Free Training Services for carpenters of trade partners and customers



Training Center:

Hettich Poddar Wood Work Institute Plot No.2, First Floor, DLF Industrial Estate - 1 Near NHPC Metro Station Faridabad, Haryana

Email: info@hpwwi.com Ph: 0129 - 4203888

APPLICATION CENTRES:

Bangalore: Adventz Center, Ground Floor 28, Cubbon Road, Shivaji Nagar, Bangalore - 560 001 Ph. No.: +91 80 4530 0400. +91 80 4530 0401

Chennai:

"Heavitree", Ground Floor, 47, Spur Tank Road, Chetpet, Chennai - 600 031 Ph. No.: +91 44 4263 7227

Hyderabad:

" Sai Krishna 797 - A, 2nd Floor, Road No. 36, Jubilee Hills, Hyderabad - 500 034 Ph. No.: +91 40 2355 8994

Kochi:

41/2062D, 2nd Floor Palarivattom signal junction, NH 47 By-pass, Kochi - 682 028

Ph. No.: +91 48 4402 8242

Registered & Head Office:

Hettich India Private Limited 302. Durolite House. Opp. SAB TV, New Link Road, Andheri (West), Mumbai - 400 053 Phone: +91 22 2674 3289/3356/4089 Fax: +91 22 2674 3267

Production Site - Vadodara:

Hettich India Private Limited Plot No. 304, Dhanora, Nandesari Road, Near ECPL, Village - Dhanora - 391 346 Dist. - Vadodara, Gujarat

Mumbai:

202/302, Durolite House, Opp. SAB TV, New Link Road, Andheri (West), Mumbai - 400 053 Ph.No.: +91 22 2639 9707

Ahmedabad:

1st Floor, Unit No. 102, Safal Pegasus, Anand Nagar, Ahmedabad - 380 015, Ph. No.: +91 79 4032 2824

Indore:

Office No.106 and 107-A, "Brilliant Titanium", Plot No.9, Scheme No.78, Part-II, Indore - 452 010. Ph. No.: +91 96 9168 4480

Pune:

Server Space, Survey No. 127/1A Plot no.8, Off. ITI Road, Anudh, Pune - 411 007 Ph. No. : +91 72 0847 6557

Delhi Office: Hettich India Private Limited A-26/4. 1st floor. Mohan Co-operative Industrial Estate, New Delhi - 110 044 Phone: +91 11 4889 4000, 4889 4005 Fax: +91 11 4889 4044

Production Site - Indore:

Hettich India Private Limited Plot No. 1, Sector - 5, Mhow - Neemuch Road, Opp Lupin Ltd, Pithampur Industrial, Pithampur - 454 774 Madhya Pradesh

New Delhi:

61, Panchkuian Road, New Delhi - 110 001 Ph. No.: +91 11 2358 0713, +91 11 2358 4603

Gurugram:

Global Busniss Park, Tower A 5th Floor, Mehrauli-Gurgaon Road, Sikandarpur Sector 26, Gurugram, Haryana - 122 002 Ph. No.: +91 0124 4221670

Chandigarh:

Aspire Tower, Plot no. 55, Industrial & Business park, Phase 1, Chandigarh - 160 002 Ph. No.: +91 172 5012 347

Kolkata:

2nd Floor, Unit Number 2A, Tirumala 22, East Topsia Road, Kolkata - 700 046 Ph. No.: +91 98 3101 2054

Scan QR Code



Visit us www.hettich.com Scan QR Code



Shop now www.hettichindiaonline.com

Follow Hettich India













