



On the cutting edge: **InnoTech Atira drawer system**

Key aspects at a glance



On the cutting edge:

InnoTech Atira

InnoTech Atira is the drawer system for individualists. Its clean, defined contours are a charismatic design statement in the kitchen and in all living areas:



- ▶ Striking, versatile and flexible
- ▶ Attractive variety of colours
- ▶ Various add on elements create attractive design features
- ▶ Modular solution for individually tailored interior organisation

Show that you have the edge – with the exceptional Atira drawer system.








One drawer side profile for all options:

InnoTech Atira platform concept

Would you like to be on the market with a broad range of furniture? And yet still produce in a lean and cost efficient manner? If so, InnoTech Atira is the perfect drawer system for you. Because all drawer and pull-out versions are based on one single drawer side profile. Low complexity makes InnoTech Atira particularly cost effective:

The InnoTech Atira platform concept gives you an infinite choice of functionality and design options in return for little cost and effort.

- ▶ Lean, flexible production
- Low costs in production and stock keeping
- ▶ Broad product range, thousands of ways to differentiate



Full extension runner

Quadro V6+ with Push to open Silent Quadro V6+ with Push to open Quadro V6+ with Silent System

50 kg



Full extension runner

Quadro V6 for Push to open Silent Quadro V6 with Push to open Quadro V6 with Silent System

30kg



Partial extension runner

Quadro 25 with Silent System Quadro 25 with Stop Control

25 kg






Striking design. More options: InnoTech Atira design flexibility









To the InnoTech Atira film: https://www.hettich.com/short/73d00d












Versatile and flexible:

InnoTech Atira interior organisation

- ▶ Outside: clean cut lines
- Inside: clear structure
- ▶ Practical details and functions
- ▶ Perfect organisation and use of storage space








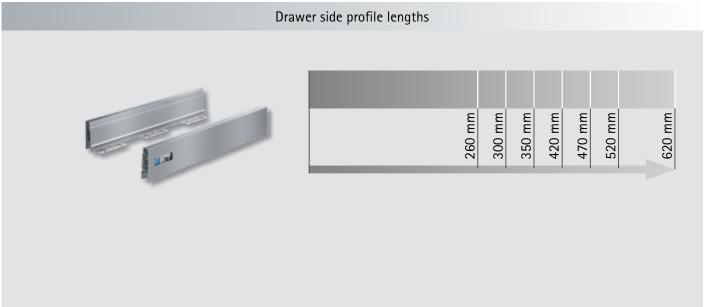


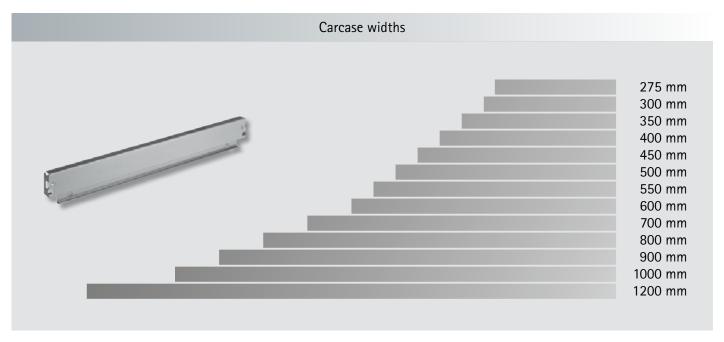


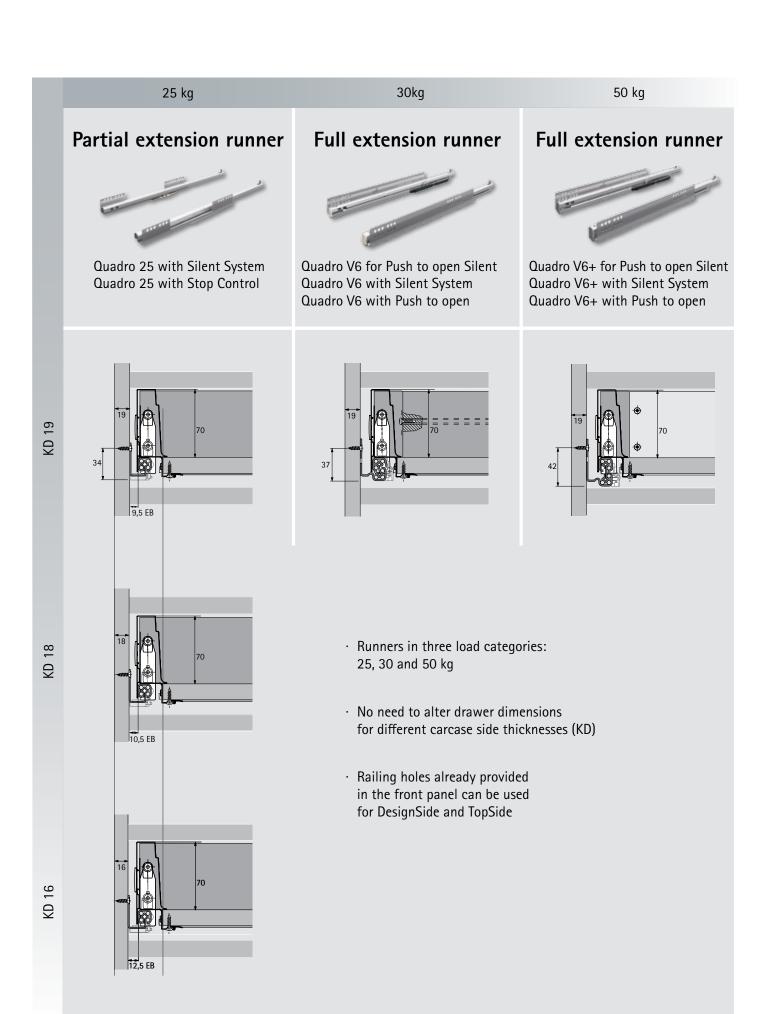





















Convenience from the word go:

Assembling and adjusting InnoTech Atira



Side adjustment +/-1.5 mm



Height adjustment +/- 2 mm



Tilt adjustment in conjunction with railing



Tilt adjustment in conjunction with DesignSide



Tool-less assembly ...



... and removal of the front panels



Easy to fit: place on runners and slide in




Fast removal

Change designs with minimum effort:

InnoTech Atira

TopSide under the railing Installation/removal

- · Push back railing adapter
- Hook rear TopSide adapter onto rear panel
- · Slide in TopSide
- · Push on front TopSide adapter
- Position TopSide underneath the railing and fix in place by means of clip
- Move railing adapter up to the front panel











- DesignSide fits into existing front panel drill hole
- · Screw in drawer front connector
- Position DesignSide between drawer front connector and rear panel
- · Slide in clip on rear panel and snap in









Accessories and add ons:

InnoTech Atira



Mechanical opening system **Push to open**

- · Opening in response to a light press
- · For handleless furniture design and practical convenience
- · Easy assembly without additional components. Only the runner is replaced.
- · Synchronisation for reliable activation





Reliable activation Handleless drawer fronts are reliably activated thanks to synchronisation, even in response to pressing on the edges of large front panels.



Feature large format fronts Multisynchronisation easily activates large front panels extending across two drawers. All it takes is a light press at any point on the front panel.



Mechanical opening system **Push to open Silent**

- · Opens without handles, closes with Silent System
- · Quiet and strong performance
- · Intuitive in use
- · Easy to plan, even for low drawer weight
- If the drawer is pushed in too slowly,
 Push to open Silent stores the energy to assist closure
- · Synchronisation for reliable activation
- · For use with any nominal length
- · Easily planned
- · Can be clipped on without tools
- Suitable for all InnoTech Atira, ArciTech, AvanTech drawer systems and Quadro 4D, Actro 5D drawer runners



To the Push to open Silent flyer: https://www.hettich.com/short/985827



Ordering couldn't be easier Clear recommendations for the chosen type of use and drawer size make ordering incredibly easy. In the online configurator, for example.



You will find it easy to select the right Push to open units. The comprehensive, all-inclusive lineup and coverage of a wide range of weights by all available units give you certainty for the intended application.

Planning certainty



Fast installation
Push to open Silent simply clicks into place, in the same way as optional synchronisation. No drilling, no screws and removal is equally easy.



Precision adjustment
The gap between front panels
is easily adjusted without
the need for tools. Any other
adjustment? Not necessary!



Electromechanical opening system **Easys**

- · Gentle opening in response to a light press
- · Greatest possible design flexibility
- Space saving: with shallow installed depth with no loss of storage space
- · Suitable for all depths and widths
- · Extremely short opening movement
- Suitable for carcases with and without sealing lip



Easy to create Purist, handleless design can be created with Easys Perfect for a look of perfection – also for large, heavy pull-outs.



Takes up little space Space saving and with a shallow installed depth, the electromechanical opening system discreetly disappears behind the drawer's rear panel.



Collision preventedAn optional cable avoids collisions in face angle applications.

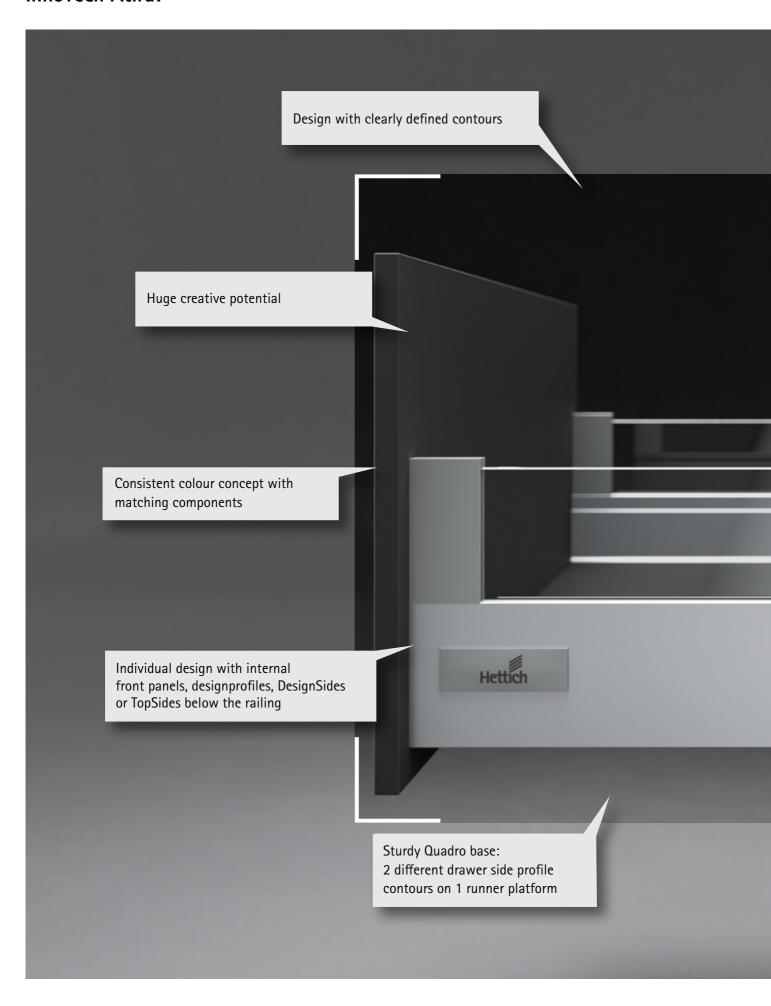


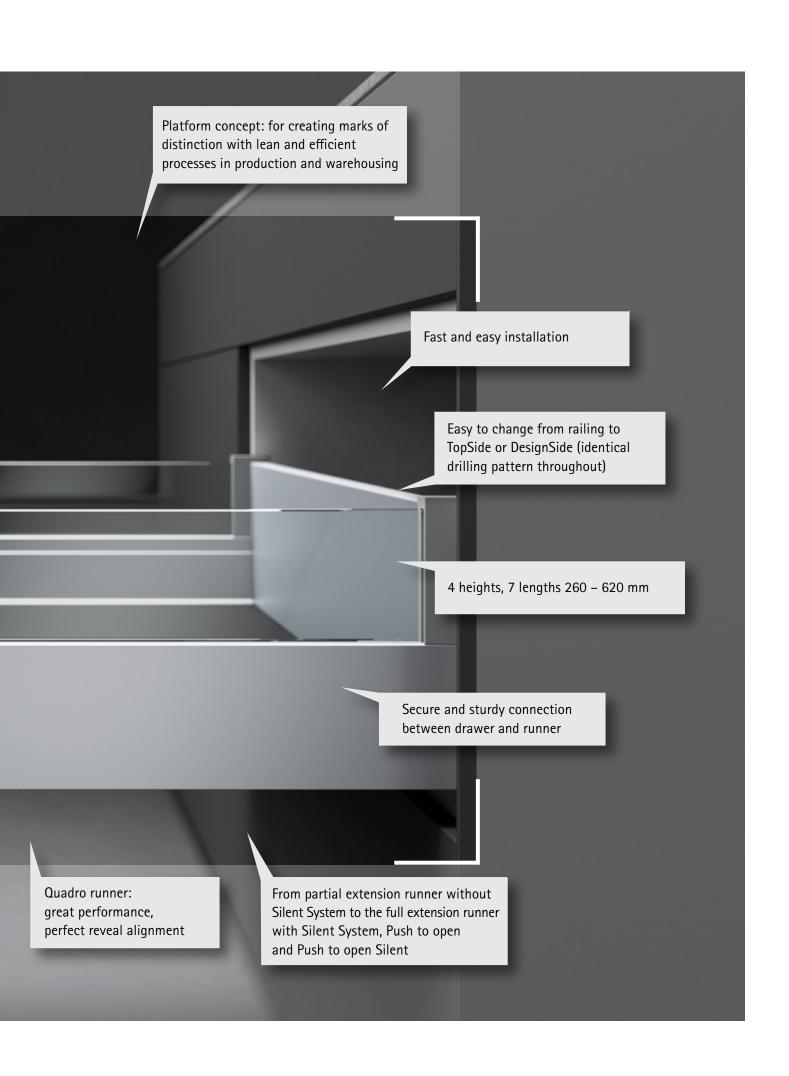
Versatile
Easys can be used in a
variety of applications:
for InnoTech, InnoTech
Atira and ArciTech ... even
for wooden drawers and
pull-out for sink units.



Benefits at a glance:

InnoTech Atira:





Assembly aids: InnoTech Atira

InnoFit 100



- · Simple fixture
- · Manual assembly
- · Efficiency: up to 15 drawers an hour

InnoFit 200



- · Sturdy frame
- · Manual assembly
- · Efficiency: up to 40 drawers an hour


You will find further assembly aids in the latest Furniture Fittings and Applications catalogue.

InnoFit 300



- · Semi automatic
- · Manual component positioning
- · Drawer side profile and bottom panel pressed together pneumatically
- · Efficiency: up to 65 drawers an hour

InnoFit 400



- · automatic assembly/installation machine
- · Automatic component positioning
- · Components pressed together electropneumatically
- · Efficiency: up to 100 drawers an hour

